


## KHX1600C9D3B1K2/4GX

4GB (2GB 256M x 64-Bit x 2 pcs.) DDR3-1600 CL9 240-Pin DIMM Kit



#### **DESCRIPTION**

Kingston's KHX1600C9D3B1K2/4GX is a kit of two 256M x 64-bit (2GB) DDR3-1600 CL9 SDRAM (Synchronous DRAM), 1Rx8 memory modules, based on eight 256M x 8-bit FBGA components per module. Each module kit supports Intel® XMP (Extreme Memory Profiles). Total kit capacity is 4GB. Each module kit has been tested to run at DDR3-1600 at a low latency timing of 9-9-9 at 1.65V. The SPDs are programmed to JEDEC standard latency DDR3-1333 timing of 9-9-9 at 1.5V. Each 240-pin DIMM uses gold contact fingers and requires +1.5V. The JEDEC standard electrical and mechanical specifications are as follows:

### **SPECIFICATIONS**

| CL(IDD)   | 9 cycles              |
|---|-----------------------|
| Row Cycle Time (tRCmin)                             | 49.5ns (min.)         |
| Refresh to Active/Refresh<br>Command Time (tRFCmin) | 160ns (min.)          |
| Row Active Time (tRASmin)                           | 36ns (min.)           |
| Maximum Operating Power                             | 2.160 W* (per module) |
| UL Rating   | 94 V - 0              |
| Operating Temperature                               | 0° C to 85° C         |
| Storage Temperature                                 | -55° C to +100° C     |
|   |                       |

<sup>\*</sup>Power will vary depending on the SDRAM used.

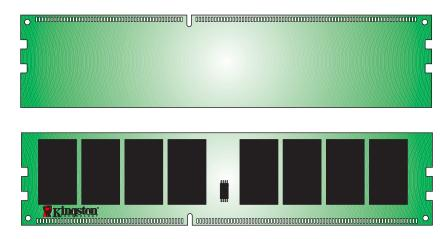
#### **FEATURES**

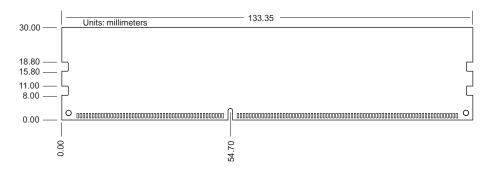
- JEDEC standard 1.5V (1.425V ~ 1.575V) Power Supply
- VDDQ = 1.5V (1.425V ~ 1.575V)
- 667MHz fCK for 1333Mb/sec/pin
- 8 independent internal bank
- Programmable CAS Latency: 9, 8, 7, 6
- Programmable Additive Latency: 0, CL 2, or CL 1 clock
- Programmable CAS Write Latency(CWL) = 7 (DDR3-1333)
- 8-bit pre-fetch
- Burst Length: 8 (Interleave without any limit, sequential with starting address "000" only), 4 with tCCD = 4 which does not allow seamless read or write [either on the fly using A12 or MRS]
- · Bi-directional Differential Data Strobe
- Internal(self) calibration: Internal self calibration through ZQ pin (RZQ: 240 ohm ± 1%)
- On Die Termination using ODT pin
- Average Refresh Period 7.8us at lower than TCASE 85°C, 3.9us at 85°C < TCASE ≤ 95°C</li>
- Asynchronous Reset
- PCB: Height 1.180" (30.00mm), single sided component


Continued >>

continued HyperX

## **MODULE DIMENSIONS**







# FOR MORE INFORMATION, GO TO WWW.KINGSTON.COM

All Kingston products are tested to meet our published specifications. Some motherboards or system configurations may not operate at the published HyperX memory speeds and timing settings. Kingston does not recommend that any user attempt to run their computers faster than the published speed. Overclocking or modifying your system timing may result in damage to computer components.

kingston.com Document No. 4805604-001.D00 Page 2